



Fall 2023 Customers Count Survey

Joint Railroad Committee Meeting January 2024

The Long Island Rail Road Metro-North Railroad

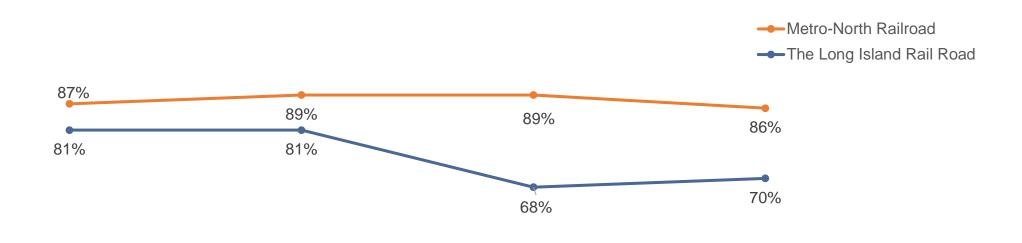
Commuter Railroads Customers Count: Executive Summary

- The Fall 2023 bi-annual Customer Satisfaction survey was conducted November 6-20, 2023, with English and Spanish offered online and on the phone.
 - LIRR had 23,027 respondents (up 11%) and MNR had 19,929 respondents (up 12%).
- Overall satisfaction with the Long Island Rail Road increased to 70% (up from 68% in Spring 2023).
 - Significant improvements were seen for those whose destination is Penn Station or Atlantic Terminal.
 - Passengers who regularly transfer are also more satisfied, but significantly lag those who do not transfer.
- Despite a three-point decrease, Metro-North overall satisfaction remained very high with 86% of customers giving a satisfied or very satisfied rating.
 - The New Haven Line (88%) is down 5 percentage points, Hudson Line is down 4 percentage points, and the Harlem Line is down 2 percentage points.
- Key drivers of satisfaction for both LIRR and Metro-North remain primarily service-related. This includes attributes such as *Peak service frequency*, *On-time performance*, and *Service reliability*.
- When asking those dissatisfied what would increase their overall satisfaction, the top 3 most mentioned areas were identical between the two railroads:
 - "Shorter wait times on the weekdays", "Improve service reliability" and "Better fare incentives".



Commuter Rail: Overall Satisfaction Trends

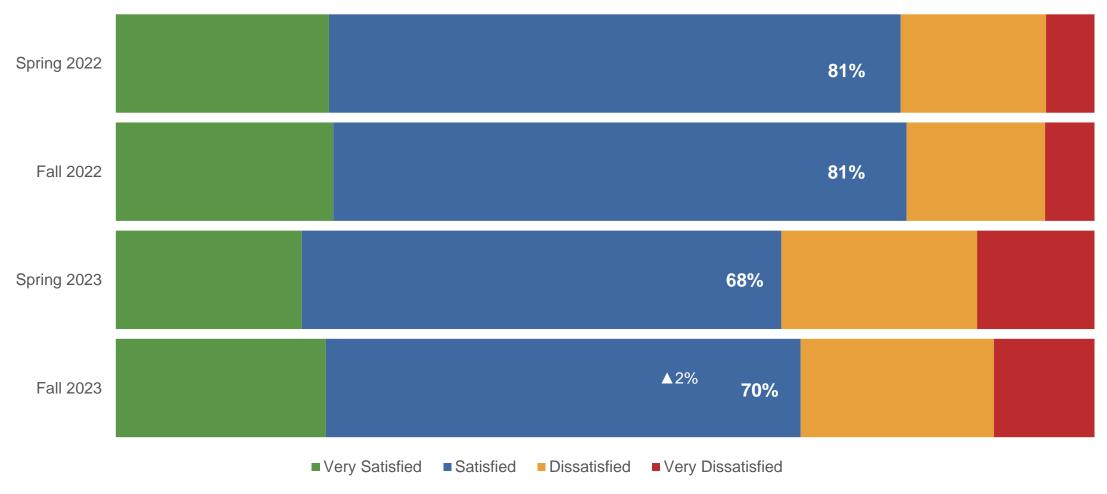
Percentage satisfied with each railroad (rated 6-10)



 Spring 2022
 Fall 2022
 Spring 2023
 Fall 2023

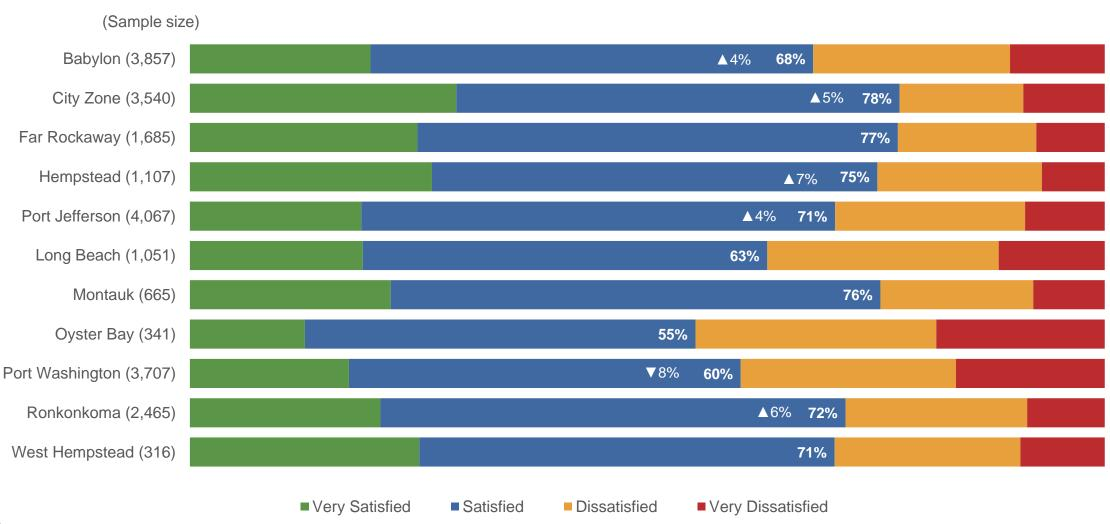


Long Island Rail Road: Overall Satisfaction Trend



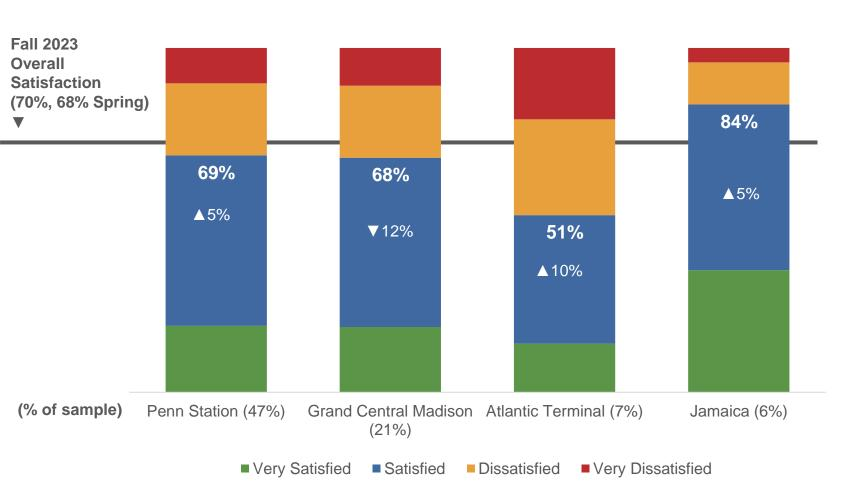


Long Island Rail Road: Overall Customer Satisfaction by Branch





Overall Satisfaction by Western Terminal Destination



The percentage of customers who are satisfied with the Long Island Rail Road increased for all terminals except for GCM. The changes are largely driven by customers from these branches:

Penn Station

- Babylon (up 7 percentage points)
- Huntington/Port Jefferson (+7 ppt)

Grand Central Madison

- Huntington/Port Jefferson (-7 ppt)
- Montauk (-18 ppt)
- Port Washington (-27 ppt)

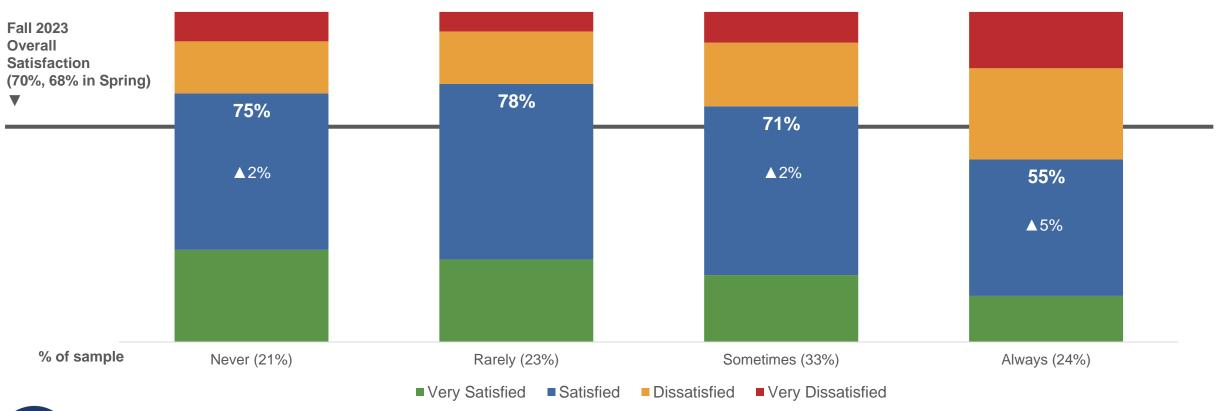
Atlantic Terminal

- Hempstead (+16 ppt)
- City Zone (+12 ppt)
- Babylon (+12 ppt)



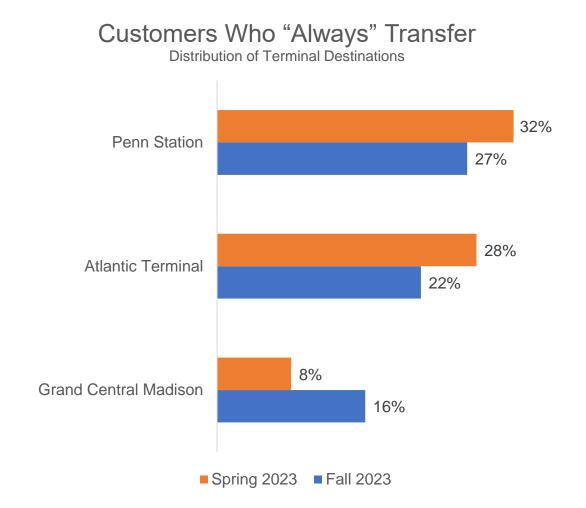
Overall Satisfaction with Long Island Rail Road by Transfer Frequency

Overall Satisfaction for Customers Who Always Transfer has increased by five percentage points





Deep Dive on Customers Who 'Always Transfer'

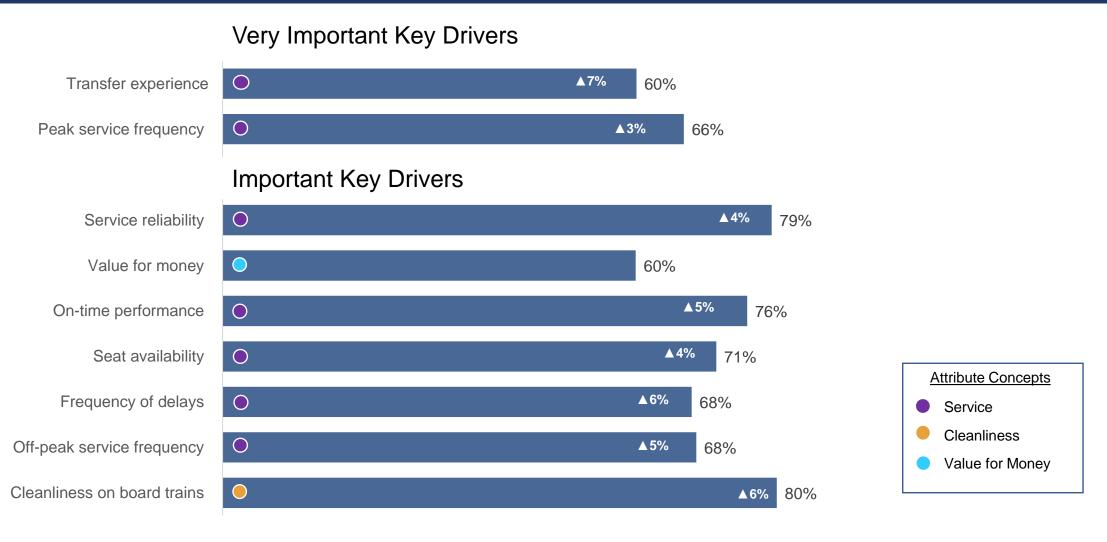


Most important attributes by transfer frequency

Top 5 Drivers	<u>Never</u>	Rarely	Sometimes	<u>Always</u>
1	Peak service frequency	Peak service frequency	Transfer experience	Transfer experience
2	Value for money	Transfer experience	Peak service frequency	Peak service frequency
3	Service reliability	On-time performance	Value for money	Service reliability
4	Seat availability	Service reliability	Service reliability	Value for money
5	Off-peak service frequency	Value for money	On-time performance	On-time performance



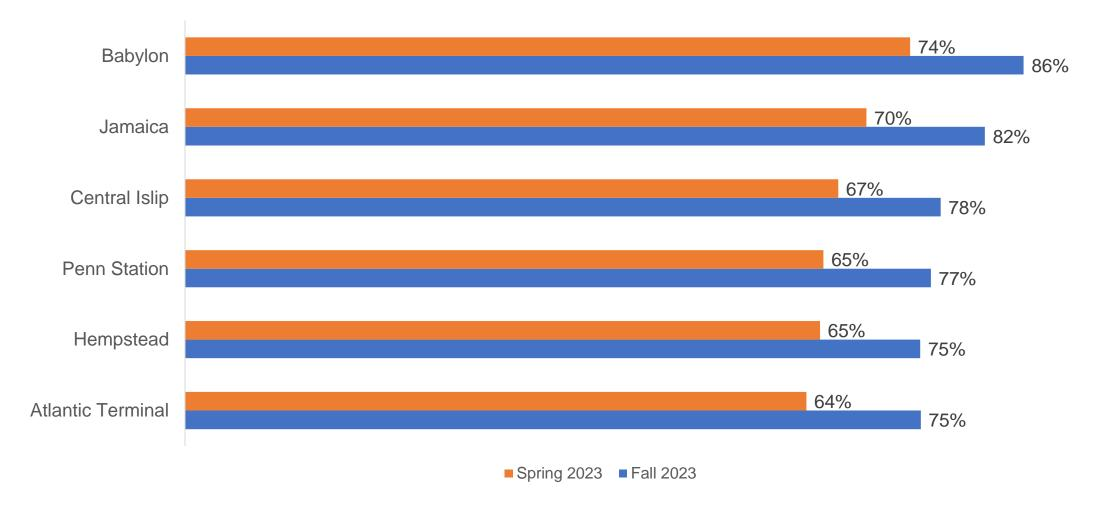
Long Island Rail Road Key Drivers: Attribute Satisfaction In Order of Attribute Importance





Long Island Rail Road: Most Improved Station Satisfaction

Those with the highest percentage-point increases from Spring 2023





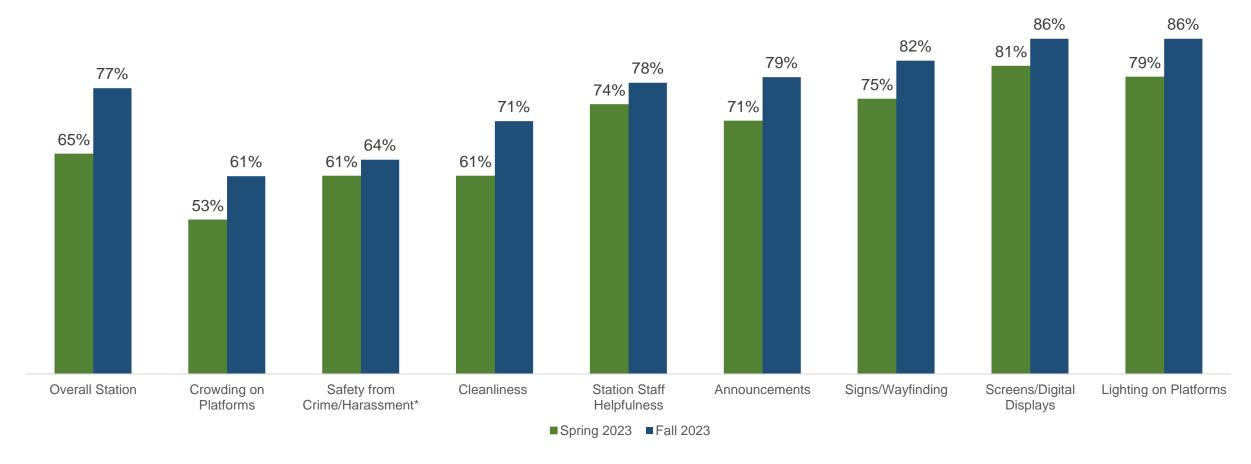
Question(s): What is your home boarding station? What s your typical destination station, the station that you exit your LIRR train? Please rate your overall satisfaction with [STATION].

Base: Customers who used the Long Island Rail Road at least once in the last 6 months and board or alight at stations shown. Percentages shown are total satisfied (rated 6-10).

Long Island Rail Road: NY Penn Station

Attributes Trended from Spring 2023

For NY Penn Station all measured attributes have increased





Question(s):How satisfied are you with Penn Station overall? How satisfied are with each attribute of Penn Station?

Base: Customers who used Long Island Rail Road at least once in the last 6 months and board or alight at NY Penn Station Percentage shown is total satisfied (rated 6-10); *Prior to Fall 2023 this attribute was *Personal security*.

Long Island Rail Road: Lowest Overall Station Satisfaction

East New York and Hunters Point Av are two of the lowest rated LIRR stations. The attributes with the lowest satisfaction scores are similar for both stations with *Station staff helpfulness*, and *Cleanliness of station* having the lowest levels of satisfaction. For East New York *Safety from crime or harassment* also has had steadily low safety-related scores.

East New York					
<u>Attribute</u>	<u>Spring</u> <u>2023</u>	<u>Fall</u> 2023			
Overall station	41%	43%			
Station staff helpfulness	43%	31%			
Cleanliness of station	38%	36%			
Safety from crime/harassment	N/A	37%			
Personal security at station	38%	N/A			
Lighting on platforms	47%	48%			
Signs and wayfinding in the station	56%	60%			
Screens and digital displays in the station	61%	65%			
Announcements at the station	65%	68%			
Crowding on platforms	75%	77%			

Hunters Point Av					
<u>Attribute</u>	<u>Spring</u> <u>2023</u>	<u>Fall</u> 2023			
Overall station	57%	54%			
Station staff helpfulness	39%	46%			
Cleanliness of station	50%	50%			
Lighting on platforms	51%	52%			
Announcements at the station	47%	58%			
Screens and digital displays in the station	55%	59%			
Signs and wayfinding in the station	59%	60%			
Safety from crime/harassment	N/A	64%			
Personal security at station	51%	N/A			
Crowding on platforms	63%	72%			



Question(s): What is your home boarding station? What s your typical destination station, the station that you exit your LIRR train? How satisfied are you with [STATION] on each of the following...?

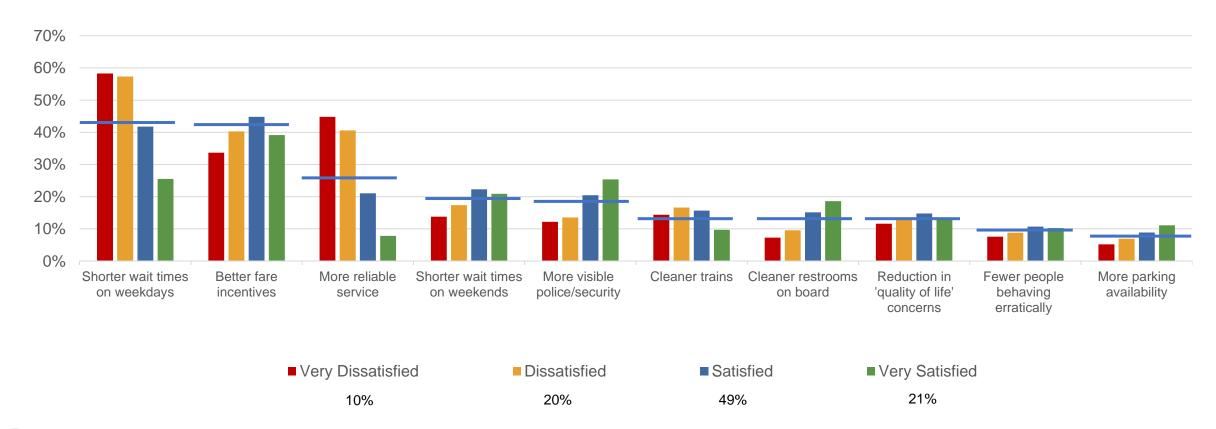
Base: Customers who used the Long Island Rail Road at least once in the last 6 months and board or alight at stations shown.

Percentages shown are total satisfied (rated 6-10).

To determine the lowest rated stations, only stations with a minimum sample size of 100 respondents were analyzed.

Long Island Rail Road: What Customers Say Will Increase Overall Satisfaction

Dissatisfied customers want shorter wait times on weekdays and more reliable service



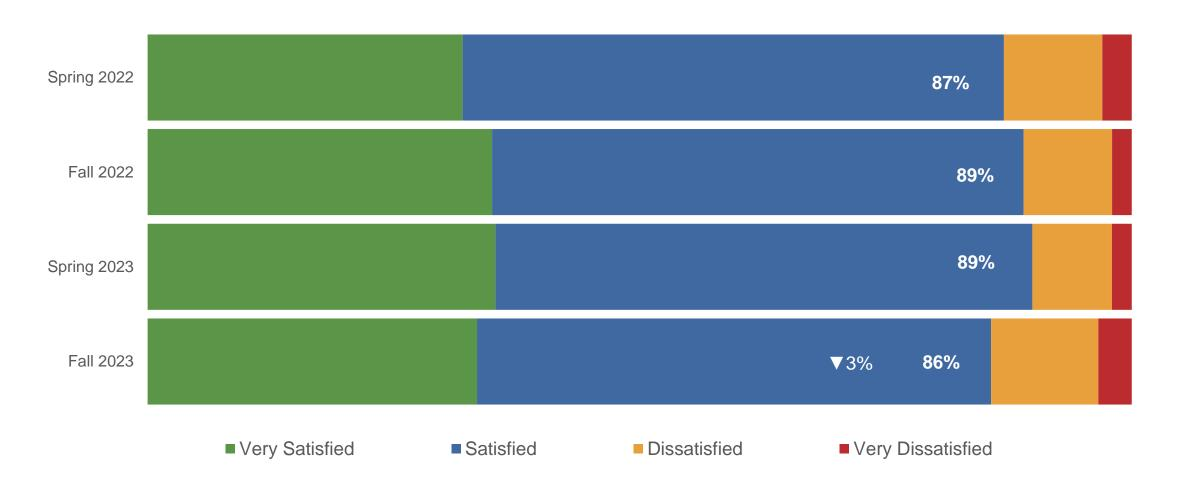


Question(s): Which of the following needs to improve to increase your Long Island Rail Road satisfaction? Select up to three. In general, how satisfied are you with the Long Island Rail Road?

Base: Customers who used the Long Island Rail Road at least once in the last 6 months

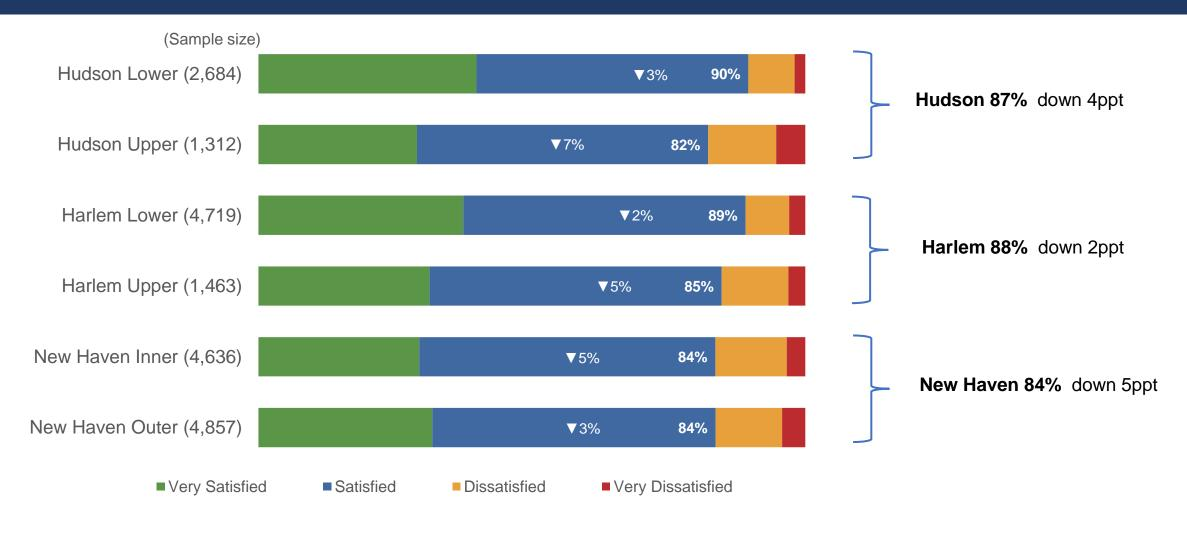
Indicates % chose answer among Total

Metro-North: Overall Satisfaction Trend





Overall Satisfaction for Metro-North by Line Segment





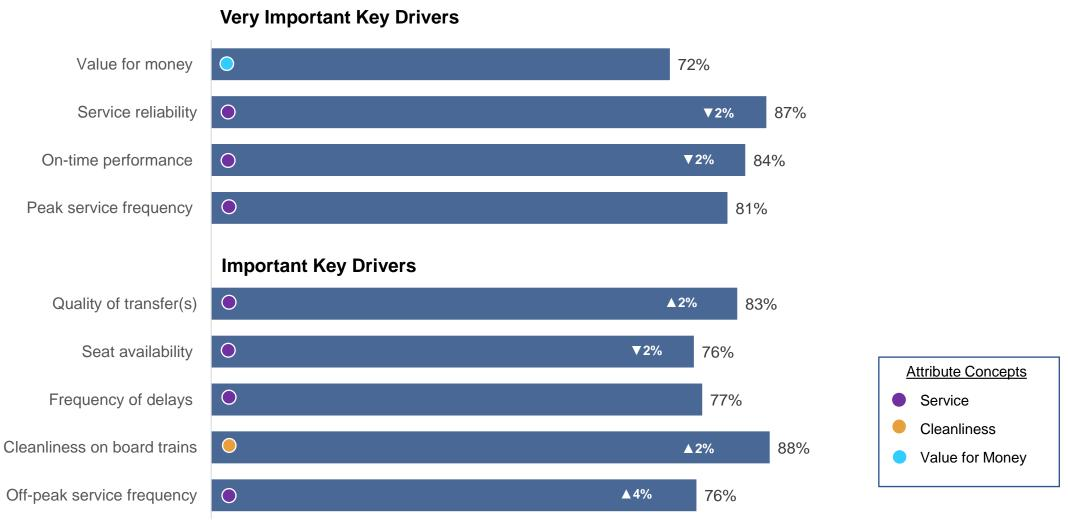
Question(s):How satisfied are you with Metro-North Railroad?

Base: Customers who used Metro-North Railroad at least once in the last 6 months

Percentage shown is total satisfied (rated 6-10); ▲/▼ indicate significant increase/decrease at 90% Confidence Interval since Spring 2023;

Hudson Lower: GCT- Croton Harmon; Hudson Upper: Cortlandt to Poughkeepsie; Harlem Lower: GCT to N. White Plains; Harlem Upper: Valhalla to Wassaic; New Haven Inner: GCT to Stamford; New Haven Outer: Noroton Heights to New Haven State-Street (incl. spurs).

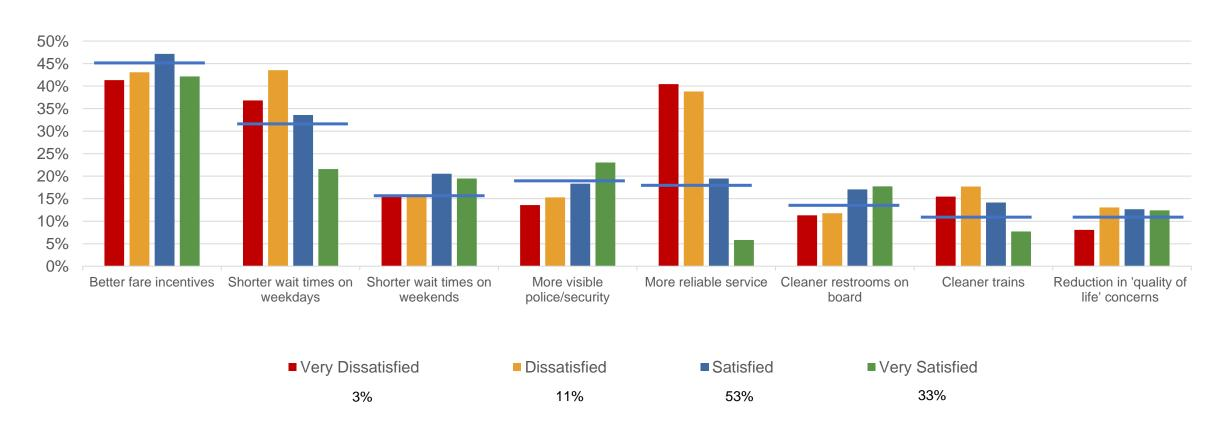
Metro-North Key Drivers: Attribute Satisfaction In Order of Attribute Importance





Metro-North: Items To Improve That Will Increase Overall Satisfaction

Dissatisfied customers care more about shorter wait times on weekdays and more reliable service



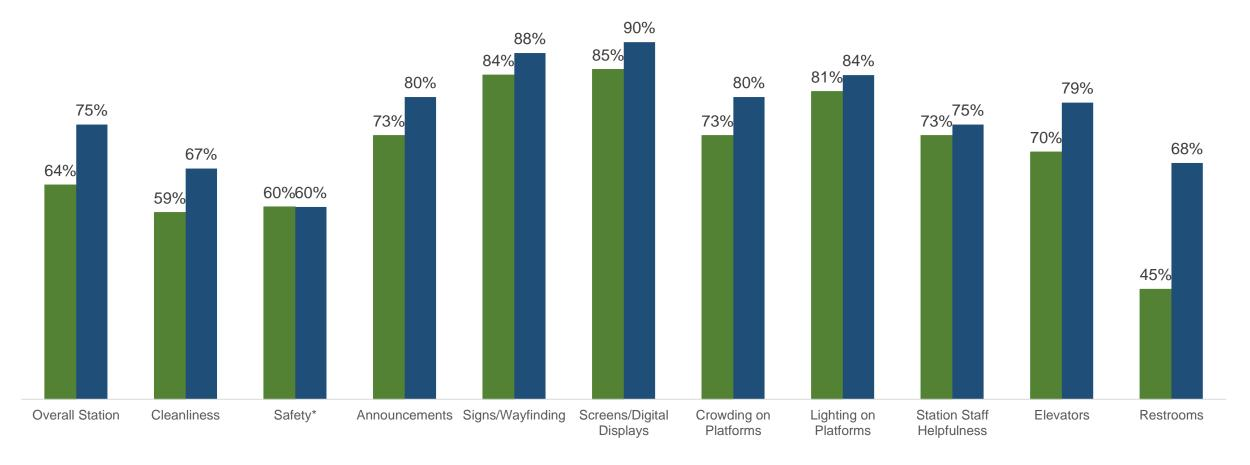


Question(s): In general, how satisfied are you with Metro-North Railroad? Which of the following needs to improve to increase your Metro-North satisfaction? Select up to three.

Base: Customers who used Metro-North at least once in the last 6 months

Indicates % chose answer among Total

Metro-North: Station Ratings for Harlem-125th Street







18





Questions?

The Long Island Rail Road Metro-North Railroad